Please do not upload this copyright pdf document to any other website. Breach of copyright may result in a criminal conviction.

This Acrobat document was generated by me, Colin Hinson, from a document held by the Henlow Signals Museum, believed to be out of copyright. It is presented here (for free) and this pdf version of the document is my copyright in much the same way as a photograph would be. If you believe the document to be under other copyright, please contact me.

The document should have been downloaded from my website https://blunham.com/Radar, or any mirror site named on that site. If you downloaded it from elsewhere, please let me know (particularly if you were charged for it). You can contact me via my Genuki email page: https://www.genuki.org.uk/big/eng/YKS/various?recipient=colin

You may not copy the file for onward transmission of the data nor attempt to make monetary gain by the use of these files. If you want someone else to have a copy of the file, point them at the website. (https://blunham.com/Radar). Please do not point them at the file itself as it may move or the site may be updated.

It should be noted that most of the pages are identifiable as having been processed by m	It should be	noted that	most of the	pages are	identifiable as	having been	processed by me
------------------------------------------------------------------------------------------	--------------	------------	-------------	-----------	-----------------	-------------	-----------------

I put a lot of time into producing these files which is why you are met with this page when you open the file.

In order to generate this file, I need to scan the pages, split the double pages and remove any edge marks such as punch holes, clean up the pages, set the relevant pages to be all the same size and alignment. I then run Omnipage (OCR) to generate the searchable text and then generate the pdf file.

Hopefully after all that, I end up with a presentable file. If you find missing pages, pages in the wrong order, anything else wrong with the file or simply want to make a comment, please drop me a line (see above).

It is my hope that you find the file of use to you personally – I know that I would have liked to have found some of these files years ago – they would have saved me a lot of time!

Colin Hinson

In the village of Blunham, Bedfordshire.

No. 54 PAGE TELEPRINTER

Creed & Company Limited

TELEGRAPH HOUSE CROYDON, ENGLAND

Telegraphic Address:
CREDO, TELEX, CROYDON

Telephone: MUNICIPAL 2424

Telex: 28836



Creed & Company Limited

TELEGRAPH HOUSE CROYDON - ENGLAND T.I.S. No. 67

Page I/I

(Issued November 1958)

AMENDMENTS TO PART LIST NO. 1054R (1ST EDITION) MODEL 54 PAGE TELEPRINTER

This Technical Information Supplement amends the text of the above Part List to conform with Teleprinters now being supplied.

Page	Index Letter	Part No.	Part Name	Part No.	Part Name
2	AY	CD1409	3-Conductor Cord	CD1409/3	3-Conductor Cord
7	хз	PS2141-1	Std. 6BA Screw	PS2125-1	Std. 6BA Screw
7	AD	PW5046	Special Washer	PW1017-1	Std. 8BA Washer
8	J	1838/160	Trip Lever Extension	1838/160A	Trip Lever Extension
10	Æ	3740/13A	Jumper Shaft C.P.	1838/158	Jumper Shaft C.P.
10	R	3740/12	Trip Lever	3740/12A	Trip Lever

ITEMS TO BE DELETED

Page	Following Index Letter	Part No.	Part Name
12	Z	1831/398	Carriage Spindle C.P.

N.B.: Carriage Spindle C.P. 1831/342 (Item 2) is now standard for both Model 7 and 54
Teleprinters

ITEMS TO BE INSERTED

Page	Following Index Letter	Part No.	Part Name
2	AJ	3805/130 3805/131 3805/126	Lifting Hook and Guide (R.H.)
		3805/131	Lifting Hook and Guide (L.H.)
		3805/126	Lifting Handle C.P.
10	s	3740/13A	Jumper Shaft C.P. (For machines fitted with
			Two-colour Printing only)

NO. 54 TELEPRINTER

The No. 54 Teleprinter consists of:-

Part No.		Part Name
S.370 2, Gr. 3	Teleprinter Sub-Assembly Page Attachment Unit Silencing Cover and Sub Base	See page 1. See page 12.
S. 380 5A S. 38 13	Type 'N' Keyboard	See Part List 1047K.
1841/11 PS.4583-1 PW.4031	Fibre Coupling Disc Std. 5/16" BSF Screw Spring Washer	For securing Keyboard Unit. 2 per machine.
- //1202	Two-colour printing facility.	(Optional facility). See page 10.
	Reperforating Attachment.	(Optional facility). See Provisional Part List No.378:

NO. 54 TELEPRINTER SUB-ASSEMBLY

(See Fig. 1)

Index Letter	Part No.	Part Name
A B	S. 3803, Gr. 1 S. 1926, Gr. 3	
	S. 1926, Gr. 5	or Combination Head Unit (for machines with Reperforating Attachment) See Provisional Part List No. 3785
C	PS.1390-1 S.2936, Gr. 2	Std. 2BA Screw (2 per set) for securing Item B.
D	S.3769 A PS.13541	Control Lever Unit See Page 10. Std. 2BA Screw (2 per set) for securing Item D.
E	S.3750 PS.1390—1	Cam Unit, Type 3 (Overlap pattern) See Part List No. 3750. Std. 2BA Screw (3 per set) for securing Item E.
F	S. 3767 PS. 5289 PW. 1013-1	Typehammer Unit See Part List No. 1078. Special Screw Std. 6BA Washer for securing Item F.
G H	PW. 2037 1828/49 1828/48	Std. 6BA Spring Washer Ribbon Feed Bracket (R.H.) C.P. Ribbon Feed Bracket (L.H.) C.P. See Part List No. 1078.
J	PS. 1354-1	Std. 2BA Screw (2 per Bracket) for securing Items G and H. Operating Electromagnet Unit, Type 3. See Part List No. 1078.
	S. 2848 A PS. 1456—1	Std. 2BA Screw (2 per set) for securing Item J.
K	S.3808	Starter Switch Control Unit See Page 6. Std. 2BA Screw (2 per set) for securing Item K.
L	Ref. 26	Motor Unit (universal for any same AC and DC voltage) — state voltage and frequency.
M	BO. 2874 S. 19 10	Ballrace (2 per set) included in Motor Unit. Spare Motor Brush and Spring C.P. See Part List No. 1078. Governor Unit (Series, 5/16° Bore, 3,000 r.p.m.). See Part List No. 1078.
N	1841/67	Governor Brush Cover.
O P	PS.2045-1 PW.2037	Std. 6BA Screw 2 of each per set for securing Std. 6BA Spring Washer 1 Item N to Motor Sub-Base.
Q	1841/68	Governor Slip Ring Cover.
R S	PS.1659-1 PW.1009-1	Std. 4BA Screw Std. 4BA Washer 2 of each per set for securing Item Q.
5	1841/11 1841/7C	Coupling Disc (S.R.B.F.). See Part List No. 1078, page 15, Item Q. Driving Disc (secured to end of Motor Spindle).
	PS.1765-1 PW.2025	Std. 4BA Screw Std. 4BA Spring Washer for securing Driving Disc.
${f T}$	3808/36 PS.1162-1	Mainshaft C.P. (forms part of Item K) See Page 8. Std. 1BA Screw
υ	PW. 2009	Std. 1BA Spring Washer for securing mainshaft Bearing Bracket to Cam Unit.
v	1841/81 1841/20	Electromagnet Link C.P. (replaces Item LL in Part List No. 3750). Ink Ribbon (Black).
•	1841/19 BO.3049	or Ink Ribbon (Purple). or Ink Ribbon (red and black for two-colour printing).

NO. 54 TELEPRINTER SUB-ASSEMBLY (CONTINUED)

```
Index
                                                                 Part Name
            Part No.
Letter
          1841/21
1836/340
                            Ink Ribbon Spool.
                            Cover L.H.
  W
  XYZ
          1836/344
                            Cover R.H.
                            Std. 6BA Screw (7 per set) for securing Items W and X to Base Casting.
          PS. 2069-1
          1836/342
                            Rear Cover.
          PS. 1676-1
                            Std. 4BA Screw (2 per set) for securing Item Z to Base Casting.
 AA
                            A/B Rockshaft Assembly.
                                                           See Page 8.
MAIN BASE UNIT SUPPORT CASTINGS
                            Main Base Support Casting (R.H.)
AC
          3803/3
          3803/15
                            Main Base Support Casting (L.H.)
AD
          3803/5
                            Tie Bar
AF
                            Std. 1/4" Whit. x 3/4" long Screw (4 per set) for securing Items AC, AD and AE to
AF
          PS.4179-1
                            Main Base Casting.

Std. 44"Whit. x 1" long Screw (2 per set) for securing Item AE to Main Base.
AG
          PS.4182-1
                            Abutment Screw
AH
          PS.5032
                                                   2 of each per set for Keyboard Abutments.
                            Std. 4BA Locknut
AJ
          PN. 1509-1
INTERNAL PLUGS AND CORDS (Power and Signalling)
          3803/1
3803/7
                           Plug Mounting Plate and Internal Cords C.P., comprises:-
                              Plug Mounting Plate.
AK
                              Fixing Angle Bracket (2 per set)
Internal 3—way Power Cord and Plug C.P., includes:-
          3803/8
AL
          CD. 1415
                                   4-point Plug
AM
          BO.3239
                                   3-conductor Cord.
          CD. 1411
                              Cable Clip (for 3-conductor Cord)
          PK. 1097
                              Internal 12-point Plug and Signal Cord C.P., includes:-
          CD. 1412
          BO.3392
                                   12-point Plug.
AN
                                   12-conductor Cord.
          CD. 1416
          PK.1142
                              Cable Clip (for 12-conductor Cord).
                              Std. 4BA Screw
          PS. 1694-1
                                                               2 of each per set for securing
                              Std. 4BA Spring Washer
          PW.2026
                                                              Cable Clips.
          PN. 1009-1
                              Std. 4BA Nut
AO
          PS. 1696-1
                              Std. 4BA Screw
                                                                                for securing Plugs to Item AK.
                                                   2 of each per set
          PS.1825-1
                              Std. 4BA Screw
AP
          PW. 2026
                              Std. 4BA Spring Washer
AR
                                                              4 per set
                              Std. 4BA Nut
AS
          PN. 1009-1
                            Bush (2 per set)
Cover (for tags of Internal Plugs)
          PB.4271
AT
AU
          1836/353
          3803/16
AV
                            Plug Guard.
AW
          PS. 1687-1
                            Std. 4BA Screw (8 per set for securing Items AK, AU and AV).
EXTERNAL CORDS AND PLUGS (Power and Signalling)
                            External 3-way power cord and plug C.P., includes:-
          CD. 1405
                              4—point Socket (Plugs into Teleprinter).
3—conductor Cord (3 ft. long).
          BO.3240
AX
AY
          CD. 1409
          BO, 2677
                              3-pin, 5-amp. Plug.
                           Clip (for locking 4-point Socket onto 4-point Plug).
3-point Socket (for 3-pin, 5-amp. Plug BO.2677).
External 12-way Signal Cord and Plug C.P., includes:-
          3835/384
A7
          BO. 2670
           CD. 1410
          BO.3391
                              12-point Socket (Plugs into Teleprinter).
RA
                              12-conductor Cord (3 ft. long).
BB
           CD. 1408/3
                            12-point Plug (Plugs into line socket).
12-point Socket (for 12-point Plug BO.2693).
          BO. 2693
          BO. 2694
CARRIAGE END-OF-LINE LAMP
          BO.2514
                            6-volt, 0.5 amp. MES 15 mm. Bulb.
BC
          2085/101
2085/100
                            Lamp Support Bracket C.P., includes:-
BD
                              Brack et.
          BO. 2673
                              Lampholder.
UNDER-BASE PROTECTIVE COVER
BF
           3803/2
                            Under-Base Insulating Cover.
BF
          PS.7078
                            Special Screw (2 per set) for securing Item BE.
```

MAIN BASE UNIT (TYPE 2) S.3803 MODIFIED FOR NO. 54 TELEPRINTER

See diagram Fig. 1 and Addendum No. 4 (October, 1953) to Part List No. 1078 for No. 7 Teleprinter

N.B.: The diagram shows only the new or modified items, all of which have their index letters prefixed with the letter 'N'.

Where these items have a correspondence with the old items, the index letters for the old items are used for the new items, but prefixed with the letter 'N'.

Old items which are not required are marked in this list as 'NOT WANTED'.

NOTE: ONLY NEW, MODIFIED OR UNWANTED ITEMS ARE REFERRED TO BELOW. ALL OTHER ITEMS IN ADDENDUM NO. 4 APPLY.

MAIN BASE ETC.

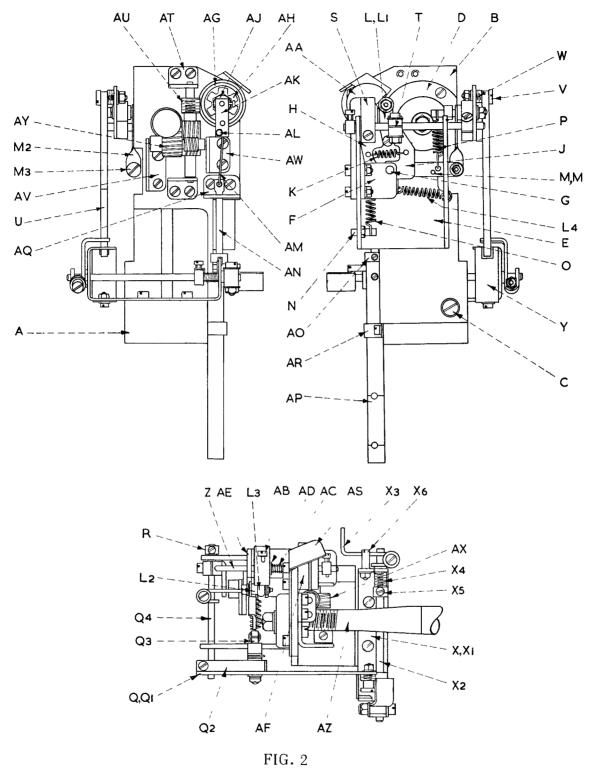
Page 2 of Addendum No. 4

Old Addendum No. 4	New Diagram Fig. 1	Part No.	P art Name		
A B		380 3/13 1836/69 1836/134 1836/247	Main Base Assembly (replaces 1836/406). Rubber Foot Pillar Pillar		
C D		PS. 5590 PS. 5598 1836/244A 1836/246A PS. 5535 PW. 5205	Shouldered Screw, short Shouldered Screw, long Keyboard Support Plate C.P. (R.H.) Keyboard Support Plate C.P. (L.H.) Shouldered Screw Special Washer NOT WANTED		
E F Following P		1836/68 A 1836/74 A 1836/133 P.W. 2045-1 P.W. 1013-1	Dust Cover Guide C.P. (R.H.) Dust Cover Guide C.P. (L.H.) Cover Earthing Spring Std. 6BA Screw Std. 6BA Washer		
MOTOR BA	SE UNIT				
U AC	NU	S. 1824A 1824/1A 1824/39A	Motor Base Unit, modified by:- Motor Base Casting Motor Support Plate C.P. $Extra$ holes		
GOVERNO	R.I.S. FILT	ER UNIT			
AP AV		S. 2942B, Gr. 1 2942/20	Governor R.I.S. Unit, modified by:- Governor Filter Cover (deeper)		
GOVERNOR	RESISTOR				
BX CD CE		1836/333A 1836/331 PS. 2045—1	Resistor Shield C.P. (portion cut off from one corner). Cover Plate C.P. Std. 6BA Screw NOT WANTED		
STARTER S	SWITCH				
CJ	NCJ	1836/355	Operating Shaft Bridge (adjustable pattern) replaces 1836/1:		
ANSWER-BACK ALARM (only for machines fitted with 'M' Keyboard)					
CS CT CU CV CW CX		1836/32 23956A PP.7600 PB.1065 CF.1501 1836/317	A/B Alarm Operating Lever C.P. Locking Ring Shouldered Pin Shouldered Bush A/B Alarm Cable Form A/B Alarm Contact Bank C.P.		

MAIN BASE UNIT (TYPE 2) S.3803 MODIFIED FOR

NO. 54 TELEPRINTER (CONTINUED)

```
Old
               New
                            Part No.
                                                                      Part Name
              Diagram
Addendum
               Fig. 1
 No. 4
PLUGS AND CORDS
                                             9-way Plug and Cord C.P., comprises:
   DY
                            CD. 1281
                                                 9-pin Plug
                            BO.2678
                                                 9-conductor Cord
                            CD.1265A/3
                            BO.2679
                                             9-point Socket
                                             12-way Plug and Cord C.P., comprises:
                            CD. 1282
                            BO.2693
                                                 12-pin Plug
                                                                                                 NOT
                                                 12-conductor Cord
                            CD. 1275A/3
                                                                                                 WANTED
                                             12-point Socket
                            BO.2594
                            CD, 1270
                                             3-way Plug and Cord C.P., comprises:
   DZ
                                                 3-pin Plug
                            BO.2677
   EA
                                                 3-conductor Cord
                            CD.1271A/3
                            BO.2670
                                               -point Socket
   EB
                            1836/238
                                             Cable Clip C.P.
CARRIAGE END-OF-LINE CONTACTS AND TRANSFORMER
                                             Carriage End-of-Line Switch Contacts C.P.
                NBH
                             1831/389
                            PS. 2079-1
                                             Std. 6BA Screw (2 per set) for securing Item NBH to Main Base
                NBJ
                            PP.8883
                                             Switch Plunger
                                             Switch Plunger Bush (pressed into Main Base)
Transformer (220, 230 or 240 volt, 50 c/s input, 0.5A,
                            PB.4272
                NBK
                            BO.3244
                NBL
                                                                                         6-volt output).
For securing Item NBL
                                             Std. 2BA Screw (2 per set)
                NBM
                            PS. 1356-1
                                             Std. 2BA Washer } 4 of each per set
                                                                                          to Main Base
                NBN
                            PW. 1005-1
                            PN.1505-1
                NBO
                                                                                          Casting.
                NBP
                            CF. 1558
                                             Cable Form (for End-of-Line Indicator Lamp).
                                             Earthing Lead (for connecting one side of the Transformer 6-volt
                            CF.1557
                NBQ
                                                                                     output to Frame).
BOWDEN CABLE (for extra lift of Ink Ribbon Jumper for two-colour printing, and prevention of release of the Home A/B Unit when the W.R.U. Key is depressed).
                                             Bearing Bracket C.P., includes:-
                            1836/348
PB.4287
                NBR
                                                 Oil-Impregnated Bush ((2 per set).
                                             Std. 6BA Screw
                            PS 2093-1
                                                                            3 of each per set for
                                                                            securing Item NBR to
                            PW.1013-1
                                             Std. 6BA Washer
                            PW.2037
                                             Std. 6BA Spring Washer
                                                                            Main Base Casting.
                            PP.6793
                                             Cable Operating Plunger.
                NBS
                            BO.3229
                                             Anderton Clip (2 per set) for retaining Item NBS.
                NBT
                             1836/350
1836/347
                NBU
                                             Inner Cable
                                             Outer Cable C.P., comprises:-
                             1836/349
                NBV
                                                 Outer Cable
                NBW
                            PB.4273
                                                 Cable Bush
                            PS. 2045-1
                                             Std. 6BA Screw
                                             Insulating Sleeve (P.V.C), slides over Item NBV. Rear Bearing Block C.P., comprises:-
                NBX
                            PE.1184
                             1836/266
1836/307
                NBY
                                                 Bearing Block Mounting Plate C.P.
                             1836/261A
                                                 Rear Bearing Block
                                                 Std. 6BA Screw (2 per set) for securing Bearing Block to Mounting Plate C.P.
                            PS.2047-1
                            PF.1092
PP.6808
                NBZ
                                             Oil Plug (fits in Oiler Tube in Bearing Block)
                NCA
                                             Plunger.
                                             Std. 6BA Screw (3 per set).
                            PS 2045-1
                                             Std. 6BA Washer
                            PW.1013-1
                                                                            2 of each per set.
                                             Std. 6BA Spring Washer
                            PW.2037
```



STARTER SWITCH CONTROL UNIT

STARTER SWITCH CONTROL UNIT S.3808

(See Fig. 2)

```
Index
               Part No.
                                                                       Part Name
Letter
Bearing Bracket Casting
             3808/32A
                                 Bearing Bracket Casting.
Bearing Plate and Trip Shaft Bracket
             3808/30A
                                 Bearing Plate
                                Std. 2BA Screw (2 per set) for securing item A to item B).
Ballrace (for Mainshaft, Type SKF.EE 3) not visible, inside item D.
Mainshaft Bearing Cup.
  C
             PS. 1302-1
             8364
             1825/2A
  D
                                 Std. 6BA Screw (3 per set) for securing item D. Tripshaft Bracket C.P. comprises:-
             PS. 2029-1
             3808/49
3808/31A
                                      Trip shaft Bracket
  E
             3808/34
                                      Bearing Bracket
  F
             PS. 2077-1
                                      Std. 6BA Screw
                                                                          2 of each per set for
                                      Std. 6BA Spring Washer
Std. 6BA Lock Nut
             PW.2037
                                                                         securing item F to item E.
             PN. 1513-1
PP. 7885
                                     Latch Spindle
Latch (L.H.)
Latch C.P. (R.H.)
  G
             3808/19
3808/22
 H
  J
             PG.7389
3808/46
3808/17
 K
                                      Latch Return Spring
Roller Arm C.P. comprises:-
                                          Roller Arm
             PS.7081
                                          Pivot Screw
             PW.1013-1
                                          Std. 6BA Washer
                                                                                for securing Item L2
                                          Std. 6BA Spring Washer
Std. 6BA Nut
             PW.2037
                                                                                to Item L 1.
             PN. 1013-1
             RL.1157A
                                          Roller
 L3
                                          Std. 8BA Washer
Std. 8BA Spring Washer
             PW. 1017-1
                                                                             for securing item L3.
             PW.2050
             PN. 1017-1
                                          Std. 8BA Nut
                                          Special Screw
Std. 6BA Nut
             PS.5385
             PN.1013-1
                                      Tension Spring (for item L)
Spring Setting Arm C.P. comprises:
Spring Setting Arm
             PG.7387
  L4
             3808/48
3808/12
  M
  M1
             3808/4
                                          Spring Stop
  M2
                                          Shouldered Screw
 М3
             PS.5634
                                                                                for securing item M2
             PW.2050
                                          Std. 8BA Spring Washer
                                                                                to item M1.
             PN. 1017-1
                                          Std. 8BA Nut
                                      Std. 5BA Washer (3 per set) between item L and item M1.
             PW. 1035-1
 N
O
P
             PP.6143
                                      Spring Anchor
                                      Tension Spring (for item M)
Tension Spring (for item M, does not form part of Trip Shaft Bracket C.P.)
Latch Lever C.P. comprises:-
             PG.7386
             PG.7385A
3808/47
 -
Q
Q1
Q2
Q3
             3808/11
3808/2A
                                          Latch Lever
                                          Latch Adjusting Block
             PP.6142
                                          Special Anchor Pin
             PW.1013-1
                                          Std. 6BA Washer
                                                                               for securing item Q2
             PW.2037
                                          Std. 6BA Spring Washer
                                                                               to item O1.
                                          Std. 6BA Nut
             PN. 1013-1
                                          Trip Shaft
             PP.6796
  Q4
             PS.2093-1
                                          Std. 6BA Screw (for clamping item Q4)
                                      Std. Collar and Screw (for retaining item Q4)
  R
             CS. 1106
             3808/16
                                      Throwout Arm
  S
             PS.2093-1
                                      Std. 6BA Screw (for clamping item S, does not form part of Trip Shaft
                                                                                                            Bracket C.P.)
  T
                                      Latch Lever
             3808/14
             PS.2141-1
                                      Std. 6BA Screw
                                      Std. 6BA Washer (2 per set)
Std. 6BA Nut
                                                                               for clamping item T.
             PW. 1013-1
             PN. 1013-1
             3808/20
                                      Latch Lever Link
             PS.5635
                                      Pivot Screw
             PW. 2050
                                      Std. 8BA Spring Washer
                                                                          for retaining item V.
             PN. 1017-1
                                      Std. 8BA Nut
             PG.3147
                                      Torsion Spring (between items U and Q).
             PB. 4280
                                      Collar (under item W).
```

STARTER SWITCH CONTROL UNIT S.3808 (CONTINUED)

```
Index
                                                            Part Name
            Part No.
Letter
Keyboard Trip Link Assembly
           3808/50
                           Trip Lever C.P. comprises:-
 X1
           3808/23
                                Bearing Bracket
                                Trip Lever Spindle
           PP.6794
 X2
                                Trip Lever (2 per set) one at each end of item X2. Std. 6BA Washer (4 per set)
 X3
           3808/21
           PW. 1013-
           PN.1013-1
                                Std. 6BA Nut
                                                      2 of each
                                                                      For securing item X3.
           PS. 2141-1
                                Std. 6BA Screw
                                                      per set
           PW. 1035-1
                                Std. 5BA Washer
                                Torsion Spring (for item X). For retaining item X4 on item X2.
 X4
X5
X6
           PG.3149
           CS.1106
                                Set Collar and Screw
           PP.5575
                                Threaded Stop Pin
                                Std. 8BA Spring Washer 1
           PW. 2050
                                                             for securing item X6
                                Std. 8BA Nut
           PN. 1017-1
 Y
           3808/10A
                                Lever Stop
                                Std. 8BA Screw
           PS. 2445-1
           PW.2050
                                                            for securing item Y
                                Std. 8BA Spring Washer
           PN. 1017-1
                                Std. 8BA Nut
           PS. 2061-1
                           Std. 6BA Screw (2 per set) for securing item X to item A.
Cam and Spindle
           PP.6797
                           Cam Spindle
                           Cam
  AA
           3808/8A
                           Std. 6BA Screw (for securing item AA)
  AB
           PS.2042-1
  AC
           PG.5102
                           Compression Spring
  AD
           PW.5046
                           Special Washer (one each end of item AC)
                           Cam Spindle Bearing Bracket
           3808/25
  AE
           PS. 2042-1
                           Std. 6BA Screw (2 per set) for securing item AE.
Ratchet and Weight Assembly
           3808/27
 AF
                           Ratchet Boss
           PS, 2045-1
                           Std. 6BA Screw (2 per set) for securing item AF to item B.
           3808/26
1825/14
 AG
                           Ratchet
                           Friction Washer
 AH
  ΑJ
           PN.5031
                           Special Nut (for securing item AG and item AH)
  AK
           3808/15
                           Weight Lifting Arm C.P.
                           Std. 8BA Screw (for retaining item AK)
           PS. 2443-1
                           Special Shouldered Screw )
  AL
           PS, 5505
                                                         Anchor for item AM
           PN. 1021-1
                           Std. 10BA Nut
  AM
           3808/39
                           Starter Weight Link
           3808/40
                           Weight Rod C.P.
  AN
  AO
           CS. 1022
                           Set Collar and Screw
                           Weight C.P.
  AP
           3808/35
           PS. 2077-1
                           Std. 6BA Screw (for securing item AP to item AN)
                           Rod Guide Bracket
 AQ
           3808/3
           PS. 2042-1
                           Std. 6BA Screw (2 per set) for securing item AQ to item B.
                           Starter Weight Guide
 AR
           1825/17A
                           Std. 8BA Screw
           PS. 2462-1
                                                       (2 per set) for securing item AR to casting.
                           Std. 8BA Spring Washer
           PW.2050
                           Throwout Cam
  AS
           3808/13A
                           Std. 6BA Screw (2 per set) for securing item AS to item B.
           PS 2042-1
Gears and Brackets
  AT
           3808/7
                           Bearing Bracket (2 per set)
           PS. 2042-1
                           Std. 6BA Screw (4 per set) for securing item AT.
           380 8/29
380 8/5
  AU
                           Intermediate Shaft
  AV
                           Bearing Bracket L.H.
                           Bearing Bracket R.H.
  AW
           3808/6
           PS. 2042-1
                           Std. 6BA Screw
                           Main Shaft Worm Spindle
  AX
           3808/9
           GR.2188
                           Worm Wheel
  AY
           PS.2430-1
                           Std. 8BA Screw (for securing item AY)
                           Bearing Bush (bearing for mainshaft)
           PB.4282
```

STARTER SWITCH CONTROL UNIT S.3808 (CONTINUED)

```
Index
                                                            Part Name
            Part No.
Letter
Gears and Brackets (Continued)
           3808/36
                           Main Driving Shaft C.P. (Grp.1) comprises:-
           3808/33
SKF/EE3
                                Main Driving Shaft
                                Skefko Ball Race
           1825/3
                                Main Shaft Bearing
           1825/2A
                                Main Shaft Bearing Cup
                                Std. 6BA Screw (3 per set) for securing Bearing Cup to Main Shaft Bearing.
           PS.2042-1
           PB. 1032
                                Spacing Collar
           GR. 4039
                                Main Typehead Gear
           1825/5
                                Main Shaft Coupling
           PW.5224
                           Thrust Washer
           PN.5088
                           Special Nut
```

A/B ROCKSHAFT ASSEMBLY

Required only when A/B Unit is fitted (See Fig. 3)

```
Index
             Part No.
                                                              Part Name
Letter
            1841/92
                            A/B Rockshaft Assembly comprises:-
 Α
            1841/84
 Ā1
                                 Rockshaft Lever C.P.
                                 Std. 6BA Screw
           PS. 2168-1
           PW. 1013-1
                                 Std. 6BA Washer (2 per set)
                                                                     For securing Item A1
                                 Std. 6BA Spring Washer
           PW. 2037
                                                                     to item B.
           PN. 1013-1
                                 Std. 6BA Nut
 A2
           1841/85
                                 Rockshaft-Lever C.P.
                                 Special Screw
           PS.7087
 A3
                                                              For securing item A1
           PW. 1013-1
                                 Std. 6BA Washer
                                                              and item A2.
                                 Std. 6BA Spring Washer
           PW.2037
           PG.7395
1841/87
                                 Tension Spring
 A4
                            A/B Rockshaft C.P
 B
C
D
            1824/57
                            Rockshaft Bearing Bracket
           PS. 1676-1
                            Std. 4BA Screw (For securing item C)
W.R.U. Lever C.P.
 E
            1841/86
                            Tension Spring (For item E) Back Plate C.P.
 F
           PG.7379
 G
            1926/28
           PS.2157-1
                            Std. 6BA Screw
                            Std. 6BA Washer
           PW. 1013-1
                                                    For securing item G to Combination Head
           PN. 1513-1
1838/162
1838/160
                            Std. 6BA Nut
 H
                            A/B Trip Lever C.P.
                            Trip Lever Extension
                            Std. 6BA Screw
            PS. 2077-1
                            Std. 6BA Washer
            PW.1013-1
                                                          For securing item H to item J.
                            Std. 6BA Spring Washer
           PW. 2037
           PS. 2168-1
                            Std. 6BA Screw
           PW. 1013-1
                            Std. 6BA Washer
                                                          For clamping item H to item B.
                            Std. 6BA Spring Washer
           PW. 2037
           PN. 1013-1
                            Std. 6BA Nut
```

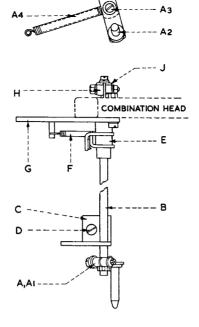
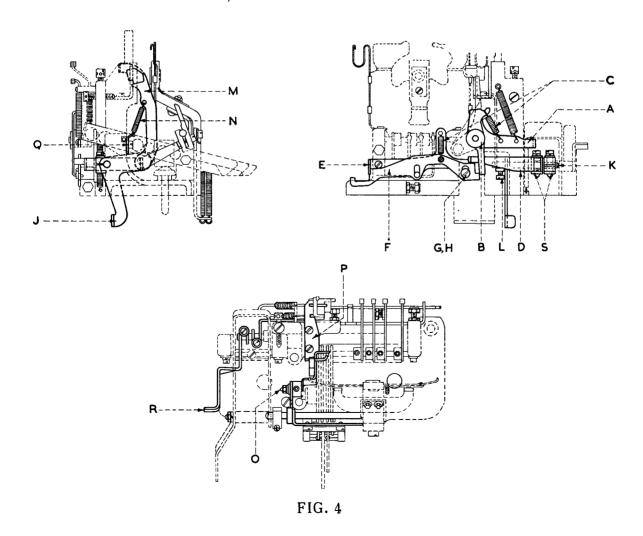


FIG. 3
A/B ROCKSHAFT ASSEMBLY



CONTROL LEVER UNIT S.3769A

The Control Lever Unit used on the No. 54 Teleprinter is similar to that appearing on page 31 of Part List No. 1078 for the No. 7 Teleprinter, but with the alterations listed below.

The Index Letters are those shown in Figs. 14 and 15 of Part List No. 1078.

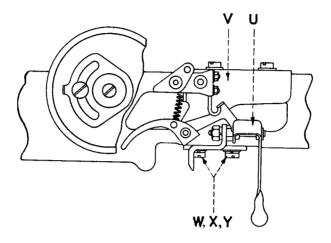
Index Letters	Part No.	Part Name	e
Α	1838/108C	Control Lever Base C.P. Is replaced by:-	
	3840/2	Control Lever Base C.P.	
AE	1838/30	Jumper Shaft C.P. Is replaced by:-	
	3740/13A	Jumper Shaft C.P.	
AK	1838/40C	Typehead Support Bracket C.P. Is replaced by:-	
	2945/1	Typehead Support Bracket C.P.	
AL	PS. 1332—1	Std. 2BA Screw Is replaced by:-	
	PS. 1354-1	Std. 2BA Screw	

PARTS ADDED TO CONTROL LEVER UNIT S.3769A FOR TWO-COLOUR PRINTING AND NON-RELEASE OF HOME A/B UNIT

(See Fig. 4)

```
Index
                                                                 Part Name
             Part No.
Letters
For Non-Release of Home A/B Unit only.
 Α
            1838/165
                              Figure Shift Lever C.P. (Replaces 1838/12, Figure Shift Lever C.P. item Z, page 31
                                                         of Part List No. 1078)
 В
            1838/170
                              Figure Shift Lever Extension C.P
            PG.7139
                              Tension Spring (For items A and F) (2 per set)
 C
            1838/169
1838/168
                             Latch Trip Lever.
 D
 E
                              Plate C.P.
                             Std. 6BA Screw
            PS. 2077-1
                                                             2 of each per set
            PW. 1013-1
                              Std. 6BA Washer
                                                             for securing item E.
            PW. 2037
                              Std. 6BA Spring Washer
 F
            1838/159
                              Latch
            PB.4037
                              Collar
 G
                                                   For retaining Item F.
 H
            PS.7088
                             Special Screw
Parts common to both Non-Release of Home A/B Unit and Two-colour printing facility.
            3740/2
                             Drop Lever C.P.
 K
            PP.6126
                              Parallel Pin
 L
            PS. 2045-1
                              Std. 6BA Screw (For securing Drop Lever on Pin)
 M
            3740/5A
                              Delay Lever C.P
            PG.7396
                              Tension Spring (for Item M)
 Ν
 0
            PS.5616A
                              Special Screw
                             Std. 6BA Washer
            PW. 1013-1
                                                            For securing Item M.
           PW.2037
                              Std. 6BA Spring Washer
            PN. 1013-1
                              Std. 6BA Nut
                             Shift end Delay Lever Rack (Replaces 1838/13 Shift Lever Rack, item AB on page 31 of Part List No. 1078)

Spring Anchor (Replaces 1838/26 Retaining Plate Item K on page 31 of Part List
 P
            3740/6A
 Q
            3740/8
                                               No. 1078)
            3740/12
 R
                             Trip Lever
            3740/10
                             Keep Plate (2 per set)
           PS. 2125-1
                              Std. 6BA Screw
                                                              2 of each per set for
           PW. 1013-1
                             Std. 6BA Washer
                                                              securing items R and D.
           PW.2037
                             Std. 6BA Spring Washer
```



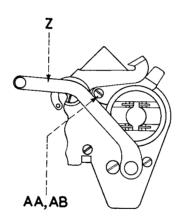


FIG. 5

PAGE ATTACHMENT UNIT (TYPE 2)

Friction Feed - S.3702. Group No. 3

The independent dash-pot pattern Page Attachment Unit (Type 2) fitted to No. 54 Teleprinter is identical to that appearing on pages 48—57 in Part List No. 1078, (9th edition — with corrections) but with a modified Pressure release lever and Platen shaft. Also, the Carriage Bell Unit is replaced by a Carriage Switch Assembly. The items in Part List No. 1078 which are changed are as follows:-

```
Index
                                                                Part Name
                 Part No.
Letter
 E (page 49) 1831/343
                                 Main Frame C.P.
Is replaced by:
                1831/343A
                                 Main Frame C.P.
                                 (This is identical to the present Main Frame but with two extra holes for securin,
                                  the Switch Operating Lever C.P., 1831/394).
  Z (page 49) 1831/342
                                 Carriage Spindle C.P
Is replaced by:-
               1831/398
                                 Carriage Spindle C.P.
                                 (This is identical to 1831/342 but with the portion at the L.H. end for the
                                 Handle crank, cut off)
Handle Crank C.P.
               1831/355
 AL)
  AO) (page 49) PW. 4145
                                 Std. 2BA Spring Washer
                                                                    NOT WANTED
  AP)
               PN. 1505-1
                                 Std. 2BA Locknut
 X (page 56) 1839/36B
                                 Pressure Release Lever C.P.
Is replaced by:-
               1839/106
                                Pressure Release Lever C.P. (See Fig. 5 of this list) (This is similar to 1839/36B but with a differently shaped release
```

The Carriage Bell Unit is replaced by a Carriage Switch Assembly shown on Fig. 5 of this list.

```
DN (page 51) S. 1843 Gr. 1
                                Carriage Bell Unit
Is replaced by:
               1831/394
                                Carriage Switch Operating Lever C.P. comprises:-
               1831/388
                                      Switch Operating Lever Bracket
               EC. 1562
                                      Switch Lever Eccentric Pin
               PW. 2026
                                      Std. 4BA Spring Washer
                                                                    2 of each per set
               PN. 1009-1
                                      Std. 4BA Nut
               1831/387
                                      Switch Operating Lever
               PF.1101
                                      Felt Oiling Washer (2 per set)
               BO.3243
                                      Anderton Clip
               PS. 1694-1
                                Std. 4BA Screw
                                                                2 of each per set for
 XYV
                                Std. 4BA Washer
               PW.1009-1
                                                                securing item U.
               PW. 2025
                                Std. 4BA Spring Washer
                                End-of-Line Contacts Trip Arm C.P. comprises:-
               1831/395
               1831/392
1831/391
                                     Latch Arm Bracket C.P.
                                     Latch Bracket C.P.
               1831/385
                                      Trigger Lever Latch
              PS. 2457-1
PW. 2050
                                      Std. 8BA Screw
                                     Std. 8BA Spring Washer
               PN. 1517-1
                                      Std. 8BA Locknut
                                     Felt Oiling Washer (4 per set)
Std. Locking Ring (For securing Latch Bracket C.P.)
Resetting Lever C.P.
              PF. 1101
               23956A
               1831/393
              PG.7029
                                      Tension Spring (For Resetting Lever C.P.)
              BO.3229
                                      Anderton Clip No. 95
                                                     (2 of each per set). For securing item V to Carriage Casting.
               PS.1676-1
                                Std. 4BA Screw
              PW. 1009-1
                                Std. 4BA Washer
 AA
              PS.7084
                                                    For securing left-hand Lubricator
                                Special Screw
              PW. 2037
 AR
                                Special Washer
                                                    and as stop for Pressure Release Lever.
```

